# UTILIZE POP-UP CRAFTS TO ENHANCE SPEAKING ACTIVITIES FOR TEENAGERS

#### TRUONG THU TRANG

Teacher Trainer
Community of ELT Practice
ms.truongthutrang@gmail.com

#### **LUONG THUY HA**

EFL Teacher Community of EFL Practice haluong0211@gmail.com









# **DIFFICULTIES**

- Teachers use digital games and apply teaching tips in the classroom, but students are bored and still keep silent.
- Teenagers like something that is different, maybe challenging and creative.





# Why pop-up aids?









increase student

engagement and

motivation

(Mayer, 2005)

provide a

contextualized and

meaningful approach

(Canale & Swain, 1980)

cater to different

learning styles and

needs of students

(Honey & Mumford,

1986)

Integrate skills



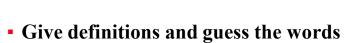




# **One-cut pop-up for Animals**



Introduce animals



Role-play: ask and answer about animals

- Introduce yourself
- Change tones/ voice
- Role-play: ask and answer to find out the characters
- Apply for pre-read or post-read activities
- Also check: Chatterpix app.





### **Two-cut pop-up for Emotions**



#### tion: Trusted

Names and actions




- Facial Expression vocabulary
- Role-play making the story utilizing pop-up crafts

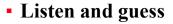


- Integrate to speaking with different tenses (present simple, past simple..)
- Guessing and explaining (practice conjunction words: because/ so / since /for...)
- Running dictation: writing words or sentences.
- Role-play: summarise the story (post-read, check understanding comprehension)

# **Columns pop-up for Family**







Talk about family members




- Introduce family members/ favorite member
- Describe someone's characteristic
- Comparison about clothes / appearance
- Practice writing about family
- Practice functional language by role-playing







# **Block pop-up for Directions**



#### tion: Trusted

- Learn about prepositions
- Introduce buildings in the city
- Ask and give directions
- Story-telling



- Learn about countable uncountable nouns via topic "my shop"/ "my fridge"
- Guess and show
- Introduce There is/ There are
- Practice modal and auxiliaries by giving advice
- Practice functional language by role-playing







# Houses pop-up for multi topics



- Colors
- Locations
- Routines
- Furniture in different types of room
- Making commands

- Give command/ direction
- Practice writing with prepositions
- Describe daily habits with time
- Describe students' house/ dream house in the future
- Compare rooms/ houses







- 1. Search từ khóa trước khi đặt câu hỏi
- 2. Luôn # và có hình ảnh minh họa trong bài đăng
- 3. Trả lời tất cả câu hỏi xét duyệt để vào nhóm
- 4. Cởi mở lịch sự chân thành
- 5. Tất cả các thầy cô đều được chào đón

Great teachers never stop learning.







# Cộng đồng Thực hành Giảng dạy Tiếng Anh (CEP)-9.899 members







